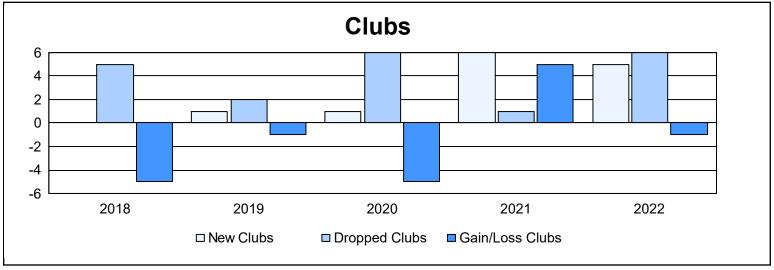
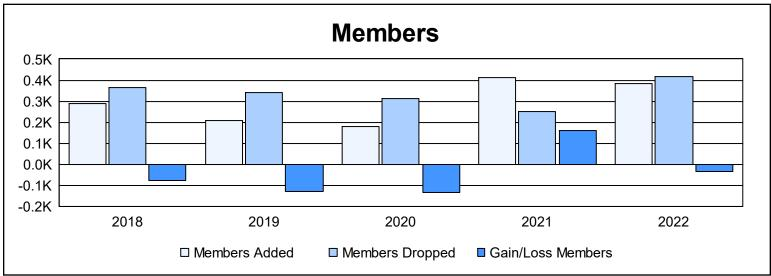
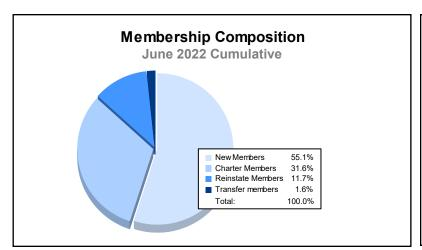
District 35 L

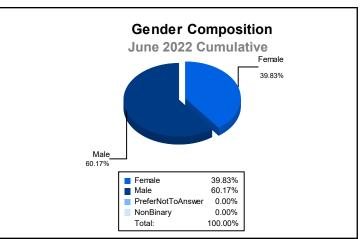
As of June 2022 Cumulative

Year	New Clubs	Dropped Clubs	Gain/ Loss Clubs	New Members	Charter Members	Reinstate Members	Transfer Members	Total Member Added	Total Members Dropped	Gain/ Loss Members
2017-2018	0	5	-5	220	9	21	39	289	366	-77
2018-2019	1	2	-1	136	22	22	29	209	339	-130
2019-2020	1	6	-5	111	22	33	11	177	311	-134
2020-2021	6	1	5	212	139	28	31	410	249	161
2021-2022	5	6	-1	211	121	45	6	383	416	-33
Average	3	4	-1	178	63	30	23	294	336	-43









MBR0065 Page 2 of 2 10/11/2022 7:47:20AM